# TJ's CUSTOM GUNWORKS

"OLD WORLD MASTER CRAFTSMANSHIP WITH PRIDE AND HONOR"

{ NOVEMBER 2008 PRICE GUIDE }

Click HERE To Visit TJ's Custom Gunworks On The Internet



MAIL & INQUIRIES: P.O. BOX 328 - Culver City - California - 90232 - USA SPECIAL PRICE QUOTES AND/OR QUESTIONS PLEASE INCLUDE \$3.00

**GUN SHIPPING ADDRESS & INSTRUCTIONS CLICK HERE** 

\* RUSH ORDERS BY APPOINTMENT ONLY \*

(310) 558-4445 AUTOMATED PHONE SYSTEM ONLY

or E-Mail TJ Here

# **SIG SAUER PRICE LIST:**

(MOST PRICES ARE APPLICABLE FOR: BERETTA - S&W - RUGER & TAURUS SEMI AUTOS)
(NOTE: Sig P245 prices are the same as the P220, and Sig P232 are the same as the P230)

DELUXE ACTION JOB - MATCH QUALITY WORK ( SEE NOTES BELOW )	\$295
( INCLUDES ALL TRIGGER AND ACTION WORK & + SMOOTHING INSIDE SLIDE FOR FUNCTION	
WITH CUSTOM MAINSPRING	Add + \$15
ACTION JOB ON D.A. AUTOS OTHER THAN THOSE SPECIFIED ABOVE	\$175 - \$375
TRIGGER: ROUND - RADIUS - POLISH ( FOR IMPROVED D.A. FEEL & PULL THRO	OUGH ) <u>\$85</u>
<mark>TJ STAINLESS SHORT TRIGGER</mark> (AVAILABLE IN SATIN POLISHED OR BLACK STAINLESS)	(220-226-228-229) \$65
TJ STAINLESS SHORT TRIGGER (FOR 225 - POLISHED STAINLESS ONLY)	\$95
トッチ イグラーナーハグラーナーイグラーナー	CAN S
	The state of the s

THROAT & POLISH BARREL AND FEED RAMP	\$55
( CONTOUR & MIRROR POLISH FOR EXTRA FEEDING RELIABILITY )	11
THROAT & POLISH BARREL AND FEED RAMP ON SIG 230 OR WALTHER PPK	\$75
FIT & POLISH EXTRACTOR ( CUT HOOK - POLISH FACE - BEVEL EDGES - ADJ, TENSION ) ( HELPS AGAINST BREAKAGE	E)\$25
HAMMER: BOB OFF SPUR (FULL) (FOR QUICK NON SNAG DRAWING AND LIABILITY) (MANDITORY D.A. FIRST SHOT)	<u>\$75</u>
$ \textbf{HAMMER:} "\underline{\textbf{SEMI-BOB}}" \text{ (round off edges - Bevel from rear for draw-cut one way serrations - Polish)} \dots \\$	<u>\$125</u>
TJ's " <mark>SIG-SAFE</mark> " TRIGGER BLOCKING PUSH BUTTON SAFETY ( DISCRETE WEAPON RETENTION SAFETY DEVICE )	\$495
( "SIG-SAFE "LIABILITY WAIVER MUST BE SIGNED PRIOR TO INSTALLATION ) (AVAILABLE FOR 226,228	,229,220)
SATIN POLISH BARREL (REMOVE BLUING AND SATIN FINISH ALL 7 ANGLES VIEWED THROUGH EJECTION PORT)	\$25
$\underline{\textbf{HIGH POLISH BARREL}} \ ( \ \textbf{POLISH ALL 7} \ \textbf{ANGLES} \ \textbf{VIEWED THROUGH EJECTION PORT} \ ) \ ( \ \textbf{SMOOTHS SLIDE FUNCTION PORT} \ ) \ ( \ SMOOTHS SLIDE FUNCTION PORT PORT PORT PORT PORT PORT PORT PORT$	N)\$35
JEWELL BARREL 3 SIDES ( 7 ANGLES - INCLUDES PRE-POLISHING THE BARREL )	\$95
JEWELL TOP OF BARREL ONLY (HIDES SCRATCHES / GALLING) (SIDES LEFT BLUE)	
JEWELL EXTRACTOR ( FOR ALL STAINLESS SLIDE MODELS )	
POLISH BARREL TIP	
POLISH GUIDE ROD TIP	
POLISH BARREL ROUND	
POLISH GUIDE ROD ROUND	
TJ STAINLESS STEEL GRIP SCREWS (FOR SIG SAUER PISTOLS - AVAILABLE IN SILVER OR BLACK STAINLESS)  TJ STAINLESS STEEL GRIP SCREWS WITH A CUSTOM SATIN POLISH FINISH	The second secon
TJ STAINLESS STEEL GRIP SCREWS WITH A CUSTOM HIGH POLISH FINISH	
TJ BLACK STAINLESS STEEL GRIP SCREWS FOR P239	
REMOVE TRIGGER GUARD HOOK (TANG) (+ REFINISHING CHARGES)	
"ASP" RELIEVE CUT TRIGGER GUARD (FOR QUICKER FINGER ACCESS - ESPECIALLY WITH GLOVES) (+REFINIS STIPPLE OR SERRATE (HORIZONTAL) TRIGGER GUARD (+ REFINISHING CHARGES)	
STIPPLE OR SERRATE (HORIZONTAL) FRONT STRAP (+ REFINISHING CHARGES)	
SUPER GRIT-GRIP TAPE ON FRONT STRAP	
(FOR A GOOD POSITIVE GRIP-HOLD ON YOUR GUN AT A FRACTION OF THE PRICE OF CHECKERING OR STIPPLING	
MELT JOB (POLISH & DE-BURR SHARP EDGES & CORNERS) (+ REFINISHING CHARGES) \$	
60% PLATING - HARD CHROME OR NICKEL (SLIDE AND ALL EXTERNAL SMALL PARTS)	
60% PLATING - MATT BLACK TEFLON ( SLIDE AND ALL EXTERNAL SMALL PARTS )	
MATT BLACK TEFLONENTIRE PISTOL (COMPLETE EXTERNAL PROTECTION AGAINST CORROSION & GLARE)	
NICKEL PLATE ENTIRE PISTOL (MATT - BRUSHED SATIN - ) ( RECOMMEND MATT TEXTURE ON FRAMI	
( HIGH GLOSS POLISHED ADD +\$25 )	<u> </u>
HARD CHROME ENTIRE PISTOL (MATT - BRUSHED SATIN) (MATT FINISH ON FRAME ONLY)	\$450
(HIGH GLOSS POLISHEDADD +\$25)	
24K PLATING ON SLIDE AND SMALL PARTS (HIGH GLOSS) (FOR SHOW NOT CONSTANT WEAR	) <b> \$495</b>
CUSTOM MARBLE ANODIZING ON FRAME * ( YOUR COLOR(S) WITH CONTRASTING MARBLE SWIRLING )	
DELUXE MARBLE ANODIZING ON FRAME * (SAME AS ABOVE WITH A PRE-POLISH ON FRAME)	
CUSTOM ANODIZING ON FRAME * ( ANY ONE COLOR or BLACK)	
SIG P229 ½ SLIDE POLISH (POLISH SLIDE FACE - LEAVE REMAINDER OF SLIDE BLACK FOR TWO TONE EFFECT)	
SIG P229 POLISH ENTIRE SLIDE HIGH GLOSS (WILL BLUR LETTERING AND SMOOTH SERRATIONS	
TJ "SIG-COMP" 2 PORT COMPENSATOR INSTALLED ON YOUR EXTENDED BARREL	\$695
( INCLUDES COMPENSATOR (PART), THREADING OF YOUR EXISTING BARREL, & COMPENSATOR FITT	
FIT - INSTALL BARSTO BARREL + REMOVE MACHINE / TOOL MARKS & BLEMS\$10	00-\$150
(YOU SUPPLY BARREL)	<b>\$705</b>
TJ "BERETTA TRI-MAG" 5 PORT COMPENSATOR INSTALLED (FACTORY BARREL IS OK)  (INCLUDES COMPENSATOR (PART), THREADING OF YOUR BARREL, & COMPENSATOR FITTING	
( INCLUDES COMPENSATOR (PART), THREADING OF YOUR BARREL, & COMPENSATOR FITTING	
SLIDE CATCH OR DECOCKER - HEAT*** & BEND "PAD ANGLE UP"	\$85
( WILL HELP EASE OF OPERATION AND RELEASE OF SLIDE WHEN LOCKED BACK )	
( ***SLIGHTLY DISCOLORS THE STEEL / REFINISHING IS EXTRA \$ )	1
$TRITIUM\ NIGHT\ SIGHTS\ (\ MEPROLIGHT\ -\ TJ'S\ PREFERRED\ BRAND\ CHOICE\ )\ (225-226-228-229-NEWERRED\ BRAND\ CHOICE\ )$	The state of the s
TRITIUM NIGHT SIGHTS (I.W.I. 2 COLOR OR BAR DOT - OR TRIJICON 3 DOT) (225-226-228-229-239-NEWER 220	
ADJUSTABLE NIGHT SIGHTS - (TRIJICON = \$350) - (MMC = \$250) - (MEPROLIGHT = \$2	50)
(ALL SIGHT PRICES INCLUDE PARTS & LABOR)	250 A255
TRITIUM NIGHT SIGHTS FOR OLD MODEL P220 OR P230 (TWO COLOR THREE DOTS OR BAR-DOT) \$	
MILLETT ADJUSTABLE TARGET SIGHTS ( 225-226-228-229-239-NEWER 220)	
DAVCI O "ORANGE CI O" OR "CREEN CI O"HIGHI ICHT ON ANY FRONT SIGHT	

## **ALL MY ACTION JOBS INCLUDE:**

- SMOOTH OUT & LIGHTEN DOUBLE ACTION PULL 25% 40% (DEPENDING ON GUN)
- SMOOTH & LIGHTEN SINGLE ACTION TAKE UP + CRISP UP LET OFF "BREAK"

( NORMAL 3 - 3 1/2 LBS IF NOT SPECIFIED)

- DEBURR & SMOOTH OUT BARREL AND SLIDE FOR IMPROVED FUNCTION RELIABILITY
- CONTOUR & MIRROR POLISH ALL INTERNAL ACTION & FUNCTION CONTACT PARTS
  - SHORTEN MAINSPRING TO TUNE D.A. PULL

( UNLESS SPECIFICALLY REQUESTED NOT TO )

- CHECK GENERAL CONDITION OF ALL INTERNAL PARTS AND THEIR FUNCTION
  - PRIMER TEST GUN FOR DETONATION RELIABILITY

# WORK TURNAROUND TIME (IN SHOP DOWN TIME)

SIG LEVEL ONE OR SIMILAR WORK / COLT LEVEL TWO / MATT TEFLON : 2-4 WEEKS NICKEL PLATING OR HARD CHROME : 8 - 12 WEEKS

# **RUSH SERVICE IS AVAILABLE!**

ONE WEEK TURNAROUND: \$100.00 EXTRA (+ SHIPPING CHARGES)
24 HOUR OVERNIGHT TURNAROUND: \$300.00 EXTRA (+ SHIPPING CHARGES)

\$ PER GUN / NOT AVAILABLE ON NICKEL / HARD CHROME & CERTAIN OTHER JOBS

\*\*\* YOU MUST CALL AHEAD TO SCHEDULE RUSH JOBS \*\*\*

# \*\*\*\*\* WORK PACKAGES \*\*\*\*\*

#### **SIG SAUER: LEVEL ONE DELUXE \$395**

INCLUDES: A FULL DELUXE ACTION & TRIGGER JOB, SMOOTHING OUT ALL THE INTERNALS AS WELL AS THE SLIDE & BARREL FUNCTIONING, A TJ SHORT STAINLESS TRIGGER (OR ROUND & POLISH STOCK TRIGGER ON MODELS THAT TJ TRIGGER IS NOT AVAILABLE FOR ) THROAT & POLISH THE BARREL AND FEED RAMP TO ENHANCE FEEDING RELIABILITY

+ FIT & POLISH THE EXTRACTOR TO ENHANCE CASE EXTRACTION AND HELP PREVENT EXTRACTOR BREAKAGE.

(SIG P225 & P230 + \$20 / ADD CUSTOM MAINSPRING + \$15)

SIG SAUER: LEVEL TWO (INCLUDES LEVEL ONE) \$750 (BLACK TEFLON) or \$895 (CHROME or NICKEL)
PLUS: INSTALL MEPROLIGHT TRITIUM NIGHT SIGHTS WITH "ORANGE GLO" FRONT SIGHT, AND PLATE SLIDE AND

PLUS: INSTALL <u>MEPROLIGHT</u> TRITIUM NIGHT SIGHTS WITH "<u>ORANGE GLO</u>" FRONT SIGHT, AND PLATE SLIDE A SMALL PARTS IN YOUR CHOICE OF:

NICKEL, HARD CHROME OR MATT BLACK TEFLON

(OLD MODEL SIG P220 WITH INTEGRAL FRONT SIGHT + \$95)

SIG SAUER: LEVEL THREE (INCLUDES LEVELS ONE & TWO) \$1325 (BLACK TEFLON) or \$1475 (CHROME or NICKEL)

PLUS: <u>BOB</u> OR <u>SEMI-BOB</u> HAMMER, INSTALL A SET OF <u>TJ STAINLESS GRIP SCREWS</u>, AND INSTALL A "<u>TJ SIG-SAFE</u>"

SAFETY DEVICE (WEAPON RETENTION AND TRIGGER LOCKING SAFETY,)

( SIG-SAFE AVAILABLE ON 226-228-229-220 ) (OLD MODEL SIG P220 ADD + \$95 )

COLT 1911: LEVEL ONE \*\*\* RELIABILITY PACKAGE \*\*\* \$195

INCLUDES: THROAT & POLISH THE BARREL AND FEED RAMP TO ENSURE FEEDING RELIABILITY, FIT & POLISH THE

EXTRACTOR (RECUT HOOK - ADJUST TENSION - BEVEL & POLISH FACE TO HELP PREVENT BREAKAGE), A CUSTOM EXTENDED AND ANGLED EJECTOR, MILLING THE EJECTION PORT LOWER TO ALLOW SPENT CASES TO EXIT UNRESTRICTED. SMOOTH BREECH FACE, AND CHECK ALL FUNCTIONING RELIABILITY.

#### COLT 1911: LEVEL TWO (INCLUDES LEVEL ONE PACKAGE) \$725

PLUS: A FULL DELUXE ACTION & TRIGGER JOB, A CUSTOM MATCH COMMANDER HAMMER
(MODIFIED ED BROWN), A CUSTOM 3 HOLE ALUMINUM MATCH TRIGGER, AND A TJ SERIES TWO HIGH RIDE
STAINLESS BEAVERTAIL GRIP SAFETY.

#### COLT 1911: LEVEL THREE (INCLUDES LEVEL ONE & TWO) \$1100

PLUS: A PACHMAYR FLAT MAINSPRING HOUSING, A FULL LENGTH GUIDE ROD ASSEMBLY, CUT FRAME AND INSTALL A STANDARD WILSON BEAVERTAIL GRIP SAFETY, AND INSTALL MILLETT ADJUSTABLE TARGET SIGHTS (WHITE OUTLINE REAR SIGHT WITH A .312 ORANGE BAR FRONT)

(SUBSTITUTE UPGRADES ARE AVAILABLE)

#### COLT 1911: LEVEL FOUR (INCLUDES LEVELS 1 + 2 + 3) \$1450

PLUS: INSTALL A WILSON / SWENSON AMBI THUMB SAFETY, A PACHMAYR EXTENDED SLIDE CATCH, A CHECKERED EXTENDED MAGAZINE RELEASE, BEVEL THE FRAME MAGAZINE WELL, AND A PAIR OF EXOTIC WOOD GRIPS ( MY CHOICE )

#### **COLT 1911: LEVEL FIVE**

#### "FULL MATCH" ( INCLUDES LEVELS 1 + 2 + 3 + 4 )\$2995

PLUS: INSTALLATION OF A CUSTOM MATCH BARREL FITTED WITH A TJ TRI-MAG TRIPLE CHAMBER FULL PROFILE COMPENSATOR, AN S&A EXTENDED MAGAZINE WELL, STIPPLE THE TRIGGER GUARD AND FRAME FRONT STRAP, EXTRA SMOOTHING THROUGHOUT THE ACTION WORKS, AND A FULL MATT TEFLON COATING OVER THE ENTIRE GUN.

#### **REVOLVER: LEVEL ONE \$275**

INCLUDES: A FULL DELUXE ACTION JOB WITH INTERNAL FRAME POLISH, ROUND - RADIUS - & POLISH THE TRIGGER TO ENHANCE THE D.A. PULL,

REVOLVER: LEVEL TWO (INCLUDES LEVEL ONE) \$485

PLUS: TIME THE ACTION MECHANISM, <u>BOB & REVERSE CUT THE HAMMER</u>, INSTALL A FIXED EXTERNAL TRIGGER STOP TO CRISP UP THE PULL AND REMOVE ANY OVERTRAVEL, AND INSTALL A PAIR OF HOUGE RUBBER GRIPS.

# Colt 1911 and copies:

TRIGGER JOB ONLY = ( CUT THE HAMMER / SEAR ONLY )
(BASICALLY WHAT MOST "OTHER GUNSMITHS" CALL AN ACTION JOB)  COMPLETE ACTION AND MATCH TRIGGER JOB (INCLUDES EXTRA SMOOTHING & POLISHING IN SLIDE ETC.) \$295
*** INCLUDES REWORKING AND POLISHING ALL INTERNAL FUNCTION PARTS AS WELL AS SMOOTHING SLIDE / BARREL FUNCTION ***
SERIES '80 TO '70 CONVERSION SHIM( TO REPLACE FIRING PIN BLOCK ACTUATORS - MATCH GUNS )
CUSTOM MATCH ALUMINUM TRIGGER INSTALLED * ( PART & LABOR )\$75
***** ( INCLUDES REMOVING BOTH FORE & AFT TRAVEL AND SLOP ) *****
CUSTOM MATCH ALUMINUM TRIGGER INSTALLED ON GOLD CUP OR PARA ORD \$95 - \$125
CUSTOM MATCH COMMANDER HAMMER INSTALLED (INCLUDES PREP WORK)\$75
CUT ONE WAY SERRATIONS OR CHECKER HAMMER (FOR EASIER COCKING) (LABOR) \$65
THROAT & POLISH BARREL AND FEED RAMP *\$55
* ( CONTOUR / ANGLE / MIRROR POLISH TO ASSURE FEEDING RELIABILITY )
FIT & POLISH EXTRACTOR*\$25
* ( RECUT HOOK - ADJUST TENSION - BEVEL - POLISH FACE TO HELP PREVENT BREAKAGE )
INSTALL CUSTOM EXTENDED EJECTOR (INCLUDES FITTING & ANGLE OF THROUGH ADJUSTMENT) \$45 MILL EJECTION PORT LOWER TO ALLOW UNRESTRICTED EJECTION
SATIN POLISH BARREL (REMOVE BLUING AND SATIN FINISH SECTION VIEWED THROUGH EJECTION PORT)\$25
HIGH POLISH BARREL (POLISH SECTION VIEWED THROUGH EJECTION PORT) (SMOOTHS SLIDE FUNCTION)\$35
NATIONAL PROPERTY AND THE THE PROPERTY AND THE

JEWELL BARREL (INCLUDES PRE-POLISHING THE BARREL {ABOVE})	
EXTENDED BEAVERTAIL GRIP SAFETY ( PART )	\$35 - \$65
{ BEAVERTAIL FITTING (LABOR TO FIT LOCKING TANG )	\$10 - \$25
{ CUT AND SHAPE FRAME ( FOR INSTALLATION OF WILSON / CLARK / BROWN BEAVERTAILS )	\$100 - \$185
TJ SERIES TWO HIGH RIDE BEAVERTAIL GRIP SAFETY INSTALLED ( PARTS & LABOR )	
CHECKER MAGAZINE RELEASE ( LABOR )	\$25
INSTALL EXTENDED CHECKERED MAGAZINE RELEASE ( PARTS & LABOR )	\$40
CHECKER TRIGGER GUARD (FRONT)(+ REFINISHING CHARGES)	\$250
STIPPLE OR SERRATE (HORIZONTAL) TRIGGER GUARD (+ REFINISHING CHARGES)	
STIPPLE OR SERRATE (HORIZONTAL) FRONT STRAP (+ REFINISHING CHARGES)	\$150
SUPER GRIT-GRIP TAPE ON FRONT STRAP	\$35
( FOR A GOOD POSITIVE GRIP-HOLD ON YOUR GUN AT A FRACTION OF THE PRICE OF CHECKERING OR STIPPI	
{ COMPENSATORS ( PARTS ) ( 9mm / .45 / .38 SUPER )	
{ CUSTOM MADE COMPENSATORS (PARTS) (9mm / .45 / .38 SUPER)	
{ COMPENSATOR FITTING & INSTALLATION ( LABOR ) ( + REFINISHING CHARGES )	
{ CUT THREADS ON BARREL FOR COMPENSATORS	
{ MATCH BARRELS ( PARTS )	
{ MATCH BARREL FITTING & INSTALLATION	\$50 - \$250
TJ TRI-MAG COMPENSATOR& MATCH BARREL INSTALL (INCLUDES ALL PARTS & LABOR EXCEPT REFIN	
( STAINLESS STEEL COMPADD \$100 )	10 Th -
FULL LENGTH RECOIL GUIDE ROD & BUFFER INSTALLED	
EXTENDED OR AMBI SAFETY INSTALLED ( PARTS & LABOR )	
EXTENDED SLIDE CATCH INSTALLED ( PARTS & LABOR )	
FLAT AND / OR CHECKERED MAINSPRING HOUSING INSTALLED	
BEVEL MAGAZINE WELL ( LABOR )	
S & A MAGAZINE WELL INSTALLED ( DOES NOT INCLUDE BEVELING FRAME WELL OR MODIFYING PROPERTY OF THE PROPERTY OF	
MELT JOB (POLISH & DE-BURR SHARP EDGES & CORNERS) (+ REFINISHING CHARGES)	
BOMAR OR MILLETT LOW PROFILE SIGHTS MILLED AND INSTALLED ( PARTS & LABOR	
MILLETT ADJUSTABLE SIGHTS INSTALLED (WHITE OUTLINE REAR & .312 ORANGE FRONT )	
MILLETT ADJUSTABLE SIGHTS FOR OTHER PISTOLS	
TRITIUM NIGHT SIGHTS ( STAKE-ON COLT 1911 ) ( NON ADJUSTABLE )	
TRITIUM NIGHT SIGHTS ( MILL CUT DOVETAIL FOR FRONT SIGHT ) ( NON ADJUSTABI	
TRITIUM NIGHT SIGHTS FOR OTHER PISTOLS (FIXED OR ADJUSTABLE - VARIOUS BRANDS)	\$135 - \$350
ACRYLIC SIGHT INSERTS INSTALLED IN ANY FRONT SIGHT ( "RED RAMP" OR ANY COLOR	) \$65
"ORANGE, GREEN OR RED GLO" HIGHLIGHT INSTALLED ON ANY SIGHT (FLORESCENT DAY	GLOW) \$15
GRIP INLAYS RECESSED INTO YOUR GRIPS (LABOR ONLY - PER SIDE)	\$35 - \$95
( CHARMS / PINS / EARINGS / MINI BADGES / OR ANYTHING FLAT! )	The Jay
SIGHTING IN PISTOLS ( YOU MAY SUPPLY AMMO OR \$20 AMMO	O FEE ) \$45
GUN CLEANING	ARGE \$35
( YOUR GUN WILL BE RETURNED AS YOU LEFT IT UNLESS YOU ORDER IT CLEAN	
	All Marie
L. y command a me command a me command a me command	1 10
ロノン スピコン イムピコン んピコン イムピ	1 9 1
REVOLVER:	1 / 180
REVOLVER.	1
	100
DELUXE ACTION JOB WITH COMPLETE INTERNAL FRAME POLISH	\$195
(INCLUDES EXTRA SMOOTHING, POLISHING & TUNING)	2011
BASIC ACTION JOB ( LIGHTEN & REDUCE TRIGGER PULL )	\$150
$\textbf{P.D. DUTY ACTION JOB} \ (  \textbf{SMOOTH} \ \& \ \textbf{REDUCE D.A. PULL YET RETAIN 3 LB} + \textbf{SINGLE ACTION AS PER} \\$	
TIME ACTION ( ELIMINATE TWO STAGE LOCKING EFFECT ON S&W REVOLVERS )	
RUGER DOUBLE ACTION OR DAN WESSON REVOLVERS	ADD + \$20
ROUND / RADIUS / AND POLISH TRIGGER	
( IMPROVES DOUBLE ACTION FEEL & STROKE TO "ROLL WITH THE PULL"	
SKIN & POLISH HAMMER	AND THE RESERVE OF THE PARTY OF
BOB OFF HAMMER SPUR ( FOR NON - SNAG DRAWS & LIABILITY ) ( MAKES GUN D.A. ONLY ON FIR	RST SHOT ) \$65
BOB OFF HAMMER SPUR AND REVERSE CUT ( MORE COSMETIC - FOLLOWS FRAME CONTOUR	the same of the same of
INSTALL FIXED EXTERNAL TRIGGER STOP ON TRIGGER GUARD	The second second
(ELIMINATES OVER TRAVEL AND CRISPS UP PULL)	1 135
INSTALL SIGHT RIBS AND / OR SCOPE BASES ( + PARTS )	. \$95 - \$250
	40

( DRILL / TAP / AND INSTALLATION LABOR ONLY)

REVOLVER BULL BARRELS AND / OR COMPENSATORS INSTALLED	P.O.R.
ROUND BUTT CONVERSION ON SQUARE BUTT FRAME (GRIPS & REFINISHING NOT INCLUDED	) \$125
TJ ELECTROPORTING( LIKE MAGNAPORTING EXCEPT HAS DETAILED LIGHTNING BOLT SHAPE )	\$300 - \$550
BARREL PORTING( SERIES OF ROUND EXHAUST PORTS TO COMPENSATE MUZZLE RISE )	. \$250 - \$400

# RIFLE:

TRIGGER JOB ( LIGHTEN & CRISP UP TRIGGER PULL )	\$150 -	\$300
RIFLE ACTION & TRIGGER JOB (SMOOTH OUT BOLT ACTION + TRIGGER JOB)	\$175 -	\$375
SEMI AUTO RIFLE TRIGGER JOB ( LIGHTEN TRIGGER PULL )	\$175 -	\$350
SEMI AUTO RIFLE ACTION & TRIGGER JOB ( SMOOTH OUT MECHANISM + TRIGGER JOB )	\$200	- \$500
RIFLE OR SEMI AUTO - THROAT & POLISH FEED RAMP (AS MUCH AS POSSIBLE / ACCESSI	BLE)	\$85

## **CUSTOM FINISH ALTERATIONS**

(PRICES SHOWN ARE FOR HANDGUNS) (PLEASE READ NOTATIONS) REBLUEING - STANDARD COMMERCIAL GRADE BLACK OXIDE ......\$250 DEEP HIGH GLOSS REBLUEING (SUPER DELUXE GRADE) ......\$295-\$395 ( SIMILAR TO PYTHON OR GOLDCUP BLUEING ) MATT BLACK TEFLON PLATING (A 100% FLAT POROUS BLACK FINISH ) ...... \$195 - \$350 MATT TEFLON ON SLIDE ONLY ......\$125 MATT TEFLON ON FRAME ONLY ......\$150 (EXCELLENT FINISH FOR HIDING RUST PITTING OR SCRATCHES OR TO COVER UP WORN OUT GUNS) ( 100% NON REFLECTIVE - 100% NON CORROSIVE EXTERNAL FINISH ) NICKEL PLATING (MATT - BRUSHED SATIN - OR HIGH GLOSS) ......\$275 - \$495 HARD CHROME (STAINLESS STEEL PLATING) (MATT-BRUSHED SATIN-OR POLISHED) ............ \$275 - \$495 TWO TONE PLATING ...... + \$25 24K GOLD / ANTIQUE GOLD / OR ANTIQUE SILVER PLATING ON SMALL PARTS( EACH ) \$55 - \$95 ( QUALITY OF FILLING DEPENDS ON DEPTH OF LETTERING AND POROSITY OF FINISH )

PLEASE NOTE: MY REFINISHING PRICES MAY INITIALLY APPEAR HIGHER THAN SOME OF MY COMPETITORS, THIS IS BECAUSE MY PLATING PRICES ALSO INCLUDE METAL PREPARATION BOTH BEFORE AND AFTER THE ACTUAL PLATING. THIS IS THE ONLY WAY TO ASSURE THAT ANY UNWANTED POROSITY WILL BE ELIMINATED AND THUS NOT EFFECT THE FUNCTION PARTS. MY PLATING PRICES ALSO INCLUDE CLEANING UP AND INSPECTING ALL INTERNAL PARTS AS WELL AS PROPERLY FITTING PARTS AFTER PLATING, NOT JUST SLOPPING EVERYTHING BACK TOGETHER.

ASK MY COMPETITORS IF THEY DO ALL THIS . . . THEN COMPARE PRICING.

#### CUSTOM JEWELLING (DIAMOND POLISHING)

AUTO PISTOL BARREL\$75-\$12	5
HAMMER OR TRIGGER (AFTER POLISHING + POLISHING CHARGES IF APPLICABLE ) \$25-\$3	5
REVOLVER 85% JEWELL & POLISH ( AS PICTURED ON BUSINESS CARD )\$59	5
JEWELL FRAME FACE + POLISH CYL - BARREL - UNDER FRAME - MOST SMALL PARTS ) ( * HAMMER & TRIGGER E	XTRA)

#### \*\*\* REFINISHING NOTE:

REMOVING CASTING PITS - FACTORY MACHINE MARKS - METAL *GRAINING* - DEEP SCRATCHES OR DEEP RUST PITTING COST EXTRA AND WILL NOT BE REMOVED UNLESS REQUESTED PRIOR TO STARTING WORK.

## TJ OFFERS MANY OTHER CUSTOM SERVICES INCLUDING:

CUSTOM FRAME <u>CUTDOWNS</u> FOR SPECIAL CARRY APPLICATIONS CUSTOM <u>FINGER GROOVE</u> ADDITIONS WELDED ON TO FRAME SUPER EXTENDED SAFETIES & SLIDE CATCHES MADE TO ORDER

COMPLETE MATCH - IPSC - PPC - PIN - & PLATE GUNS BUILT TO YOUR SPECIFICATIONS

# ( MOST CUSTOM PROJECTS ARE BILLED AT \$100 PER HOUR )

# TJ's CUSTOM PARTS

# TJ - SIG SAUER - STAINLESS STEEL - SHORT TRIGGERS

(AVAILABLE IN SATIN POLISHED OR BLACK STAINLESS FOR THE P220-226-228-229)

ONLY \$65.00 - (P225 - POLISHED ONLY - \$85.00) + \$5.00 S & H - USPS Uninsured or \$9 UPS insured.

# TJ - SIG SAUER - STAINLESS STEEL - HEX HEAD GRIP SCREWS

( AVAILABLE IN SILVER OR BLACK STAINLESS FOR ALL MODELS ) ( P239 SILVER ONLY ) ( PLEASE SPECIFY MODEL AND COLOR WHEN ORDERING )

ONLY \$13.99 (SET OF 4) (INCLUDES ALLEN WRENCH) + \$4.00 S&H (USPS Uninsured or \$9 UPS insured)

\* Custom High Polished or Satin Polished Stainless Screws \$22.00 (SET OF 4) (+S/H)

# TJ TRI-MAG TRIPLE CHAMBER COMPENSATORS FOR 1911

(AVAILABLE IN .45 - 9mm / 38 SUPER ) (3 PROGRESSIVE TOP PORTS + 2 SIDE PORTS )

ONLY \$225.00 (WHITE - CARBON STEEL) + \$9.00 S&H

or \$275.00 (stainless steel) + \$9.00 s&H

# TJ "SIG-COMP" DOUBLE CHAMBER STAINLESS COMPENSATORS FOR ALL SIG PISTOLS

(AVAILABLE IN .45 - .40 - .357SIG / 9mm / 38 SUPER ) ((( NOTE: YOU WILL NEED AN EXTENDED THREADED BARREL TO INSTALL )))

ONLY \$395.00 + \$9.00 S&H

# TJ BERETTA TRI-MAG TRIPLE CHAMBER COMPENSATORS

( 3 PROGRESSIVE TOP PORTS + 2 SIDE PORTS ) ( AVAILABLE IN 9mm ) ( .40 AVAILABLE ON SPECIAL ORDER BASIS +\$50 ) ((( NOTE: YOU WILL NEED TO THREAD YOUR BARREL TO INSTALL )))

ONLY \$495.00 + \$9.00 S&H

# TJ SERIES 2 - HIGH GRIP / DROP IN STAINLESS BEAVERTAIL GRIP SAFETIES

ONLY \$85.00 + \$5.00 S&H

(USPS Uninsured or \$9 UPS insured)

DROP IN WITH LITTLE OR NO FITTING ON ALL COLT 1911 VARIATIONS AND COPIES NO FRAME GRINDING NECESSARY

HIGH GRIP - HIGH SWEEP FOR POSITIVE HAND PLACEMENT AND NO "BITE"
AVAILABLE IN SATIN POLISHED STAINLESS OR BLACK STAINLESS
(\*MUST USE COMMANDER STYLE HAMMER OR MODIFY SPUR)
(\*SERIES '80 NEED TANG FITTING - \*FILE FIT MODIFICATION DIRECTIONS ARE INCLUDED)

# TJ's - COLT SERIES '80 TO '70 CONVERSION SHIMS

TO REPLACE AND ELIMINATE COLT '80 SERIES FIRING PIN BLOCK ACTUATORS THESE ARE THE ORIGINALS! THESE ARE MADE FROM PRECISION GROUND STOCK!

ONLY \$4.50 OR \$39.00 FOR 10 + \$1.00 EACH S&H

# **Misc Notes from TJ:**

SORRY I DON'T HAVE FANCY COLOR BROCHURES,
NO B.S. OR HIGH PRESSURE SALES PITCHES,
NO DEALER OR P.D. DISCOUNTS [ EXCEPT TJ DEALER PART SALES ],
NO 8 MONTH - 3 YEAR "AGING" OF YOUR WEAPON,
SORRY ... I'M NOT "POLITICALLY CORRECT" - AND I DON'T WANT TO BE.
I'M NOT MUCH FOR SMALL TALK - THE WORK DOESN'T GET DONE, SORRY,
I DO NOTHING BUT STRAIGHT HONEST WORK.

# I DON'T COMPROMISE MY QUALITY OR MY INTEGRITY.

IF YOU'RE LOOKING FOR A DEAL - CALL SOMEWHERE ELSE . . . . . BUT. . . . . IF YOU WANT THE HIGHEST LEVEL OF STANDARDS AND PERSONAL ATTENTION, I WILL GLADLY ACCEPT YOUR BUSINESS AND DO MY UTMOST TO SERVICE YOUR WEAPON TO A LEVEL HOPEFULLY ABOVE ALL YOUR EXPECTATIONS.

# REMEMBER ...

" A JOB WORTH DOING . . . .

... IS WORTH DOING WELL."

# **SHIPPING ADDRESS & INSTRUCTIONS:**

RETURN UPS & INSURANCE CHARGES (PER GUN)

\$55.00 2 DAY AIR - \$95.00 OVERNIGHT
IF YOU WANT EXTRA \$\$\$ INSURANCE PLEASE INCLUDE EXTRA \$\$\$

SORRY NO CHECKS ACCEPTED - NO EXCEPTIONS
SEND CASH/BANK CHECK, MONEY ORDER, OR CASH WITH YOUR GUN.

\* RUSH ORDERS BY APPOINTMENT ONLY \*
PLEASE READ MY NEW POLICIES PAGE ON PHONE CALLS AND LOCAL CUSTOMERS

\* This address is for Shipping ONLY - NO Drop Off's or visitors !\*
SHOP IS CLOSED TO THE PUBLIC

**UPS or FEDEX GUNS WITH PAYMENT TO:** 

**TJ's Custom Gunworks** 


3347 Caroline Ave. Culver City, CA, 90232, USA


Click HERE To Visit TJ's Custom Gunworks Home Web Page

Click here to **E-Mail TJ** (PLEASE keep all Questions as BRIEF as possible)




















































Click HERE To Visit TJ's Custom Gunworks Home Page On The Internet

# TJ's Custom Gunworks Frequently Asked Questions

Here is a compilation of some of the most frequently asked questions that I have received, if you

feel I have omitted something important, or you feel you have something of value you would like me to add...

PLEASE E mail me!

## For MORE F.A.Q. please read my Internet FAQ page

#### Question:

OK, I decided I want you to do some work on my gun, now what?

Will your "Short" trigger really make the reach to the trigger closer?

What is the toughest finish for my gun?

If I get my gun plated, should I have you do your work before or after I get the plating done?

Why does your action job cost more than some of your competitors?

Why does your plating cost more than some of your competitors?

What do you think about the new Sig's?

What work would YOU recommend for my pistol?

What exactly is your "DayGlo" sight highlighting and can you do it on night sights?

Why do you prefer Meprolight sights over the other brands?

How much should I fire my gun before I send it in for action work?

Should I replace all my springs when you do the work?

I would like to order some of your parts, what do I need to do?

I still have questions, how can I contact you ???

## Q: OK, I decided I want you to do some work on my gun, now what?

A: You simply send me your gun directly, via UPS or FedEx (NOT US MAIL / U.S. Postal service) INCLUDE WORK PAYMENT IN THE BOX WITH YOUR GUN.

(CASH, Money Order, or Cashiers Check / Bank Check are the ONLY accepted payment methods) (NO CREDIT CARDS, I.O.U.'s, Etc.)

Personally I recommend that you do not tell the "mail store clerk" that you are shipping a gun,

I suggest saying it is machine parts instead, but that is your judgment call, not mine.

I am a licenced FFL dealer and it IS legal to ship to me.

DO make sure you insure the parcel for at LEAST the replacement cost + payments.

The delivery address for UPS or FedEx ONLY is:

TJ's Custom - 3347 Caroline Ave. - Culver City - CA - 90232

# NO "DROP OFF" OR VISITORS ALLOWED - NO EXCEPTIONS

Q: Will your "Short" trigger really make the reach to the trigger closer ?

A: Not really, you see there is only about 1/8" of material that you have to play with there, what my trigger does do (which the Sig trigger doesn't) by it's specific ergonomic design and being more narrow and rounded, is that it guides your finger in so you tend to shoot with the trigger in the crevice of your finger rather than shoot with the pad (your finger tip). You see many people don't realize that a double action auto should be shot as a revolver, NOT as a single action auto like a 1911. On a 1911 you typically have a very minimal trigger travel distance and usually a very light break (pull). You have more leverage and strength in your finger the closer you get to the inner part of your hand, so by shooting at the crevice, you will shoot more stable and will also have the illusion of a lighter trigger pull.

### Q: What is the toughest finish for my gun?

A:Black Teflon is the most corrosion resistant without a doubt, however, HardChrome is the toughest, and will basically never wear out and is extremely resistant to scratches and holster wear. HardChrome is basically the equivalent of a super hardened stainless steel plating.

You can get HardChrome as well as Nickel in either "Matte" (glass bead blast dull finish),

- "Satin" (a soft brushed semi gloss texture), or "High Polish" (like a mirror).
- The Teflon is always a 100% flat non-reflective matte black coating.

#### Q: If I want to get my gun plated,

Should blave you do your work before or after he aftic plating done?

A: Well . . . assuming that you do not want me to do the plating work, you should have the gun plated BEFORE my work, not after. Be SURE that the plater does NOT plate ANY internal parts, as it changes tolerances and adds porosity. This is exactly the reason you want to plate it before my work. If I do the work and then you have it plated, parts like the hammer, slide, etc., that you will undoubtingly have plated, will no longer have the smooth mirror finish I put on them and you will wonder what happened to that smooth function you just paid me for.

When I do the plating, I do the smoothing BOTH before and AFTER I do the plating, that is why some of my plating prices cost more than a "job shop" plater. Please also note that if you send me a gun that does have the internal parts plated, I will not be able to give you the same quality of work, and often will have to charge you extra to remove the plating on certain internal parts, or, on rare occasion, I will refuse to work on it altogether (only if the internals are plated with NP3 or nickel).

## Q: Why does your action job cost more than some of your competitors?

A: First of all, I do not feel as though I have any competitors.

I do a very special service and while there are many other gunsmiths out there, some good and some bad, I feel that my work is unique.

My only true response to that question is, take apart one of the guns that I have re-worked, and do the same to one done by another gunsmith. I'm sure that when you inspect the internal parts you will clearly see where all my time & labor goes into. As you can read on my "TJ Info" web page, I have taken the time & the challenge to go beyond the "normal' gunsmithing techniques and have, by doing so, learned many "tricks" to make each action work better than those done by others. These "tricks" can ONLY be learned by years of trial & error experience, and experimentation on my own prototype guns.

I have pioneered many ideas in the handgun field, some are acknowledged but most are not, as with so

many inventors and innovators of our century and the last.

### Q: Why does your plating cost more than some of your competitors?

A: My refinishing prices may INITIALLY appear higher then some of my competitors.

This is because my plating prices also include metal preparation both BEFORE AND AFTER the actual plating. This is the ONLY way to fully assure that any unwanted porosity will be eliminated and thus not effect the function parts.

My plating prices also include cleaning up and inspecting all related internal parts,

as well as properly fitting all the parts back together after plating, NOT just slopping everything back together and saying "it fits good enough".

ASK MY COMPETITORS IF THEY DO ALL THIS . . . THEN COMPARE PRICING.

### Q: What do you think about the new Sig's?

A: As with nearly all things made today, the quality SEVERELY falls behind the quality of the same items made years earlier. A gun made 5 years ago is MUCH better than one made today, and one made 10 years ago is MUCH better than that one! The current cast hammers fall FAR behind the quality / workmanship / workability of the older machined hammers.

Now for specifics . . . the 245 = very good gun & design, the 232 = virtually the SAME as the 230, personally I prefer the 230, the SigPro = JUNK (some brain storm engineer thought it was smarter to complicate the mechanism like the HK USP rather than stay with the excellent design of the other Sig line.) Beretta = Don't sell them short! They are the ONLY company that I can think of at this time that has NOT compromised the quality of their guns and design!

My sincere hat's off to Beretta !!! I can't believe that S&W has the audacity to make & install a PLASTIC disconnector in some of their semi auto pistols! That is only the 3rd most important part in the trigger mechanism! If you buy a S&W that is 5 years old+ you should be ok.

I will however, congratulate them on their excellent customer service though.

## Q: What work would YOU recommend for my pistol?

A: I would start with a "Level 1 Package" (typically \$395) (my Level 1 Package includes all the Action work & internal smoothing, a TJ stainless short rounded trigger (Sig 220, 225, 226, 228, 229) or customizing your existing trigger by rounding-radiusing-polishing (re-shaping it to be much more ergonomic and have a nice smooth silver finish), a throat & polish of the feed ramp & barrel to ensure a high level of feeding reliability, and fit & polish the extractor (to enhance case extraction as well as reduce the chance of extractor breakage).

I would also recommend my stainless steel hex grip screws (for Sig pistols) (\$14-\$22),

Satin Polish the barrel (\$25) or High Polish (\$45) or Jewelled barrel (\$95)

Highlight the front sight in DayGlo (stock sights or night sights, same price \$15),

If you carry the gun concealed I would definitely recommend "bobbing" the hammer (\$75) (making it mandatory D.A.O. on the FIRST shot) or possibly if you still want to be able to cock the hammer manually, a semi bob (\$125) (helps eliminate snagging when drawing from clothing), and if you do not have night sights already I recommend getting a set of Meprolight night sights (typically \$155 - Sig). (All + S/H (\$55))

Finish? If you like silver, Satin Hard Chrome finish is my favorite, or if you prefer a non-reflective finish I recommend my Black Teflon.

Q: What exactly is your "DayGlo" sight highlighting and can you do it on night sights?

A: My "Day-Glo" sight highlighting is a bright florescent color coating that I apply to the face of your front sight, it is very bright and draws your eye(s) to the front sight in the daytime.

It is very bright and is very resistant to most solvents. It is available in Red, Orange, Yellow, and Green. It does not have any effect in the night and does not glo in the dark, that is what Tritium night sights are for. Yes, it can be applied to any sight, whether it's a stock sight, a dot sight, or a Tritium night sight.

### Q: Why do you prefer Meprolight sights over the other brands?

A:There are good and bad sights out there, and there are good and bad companies out there.

I have found that Meprolight has been absolutely the best company as far as brightness longevity, and more importantly, for standing behind their sights if & when they do go dead.

I have boycotted certain companies for 15 years + because of a severe lack of warrantee honor. I don't want to name anyone in particular, but I'll say their name starts with a Trij!

Many other companies fall somewhere in between.

## Q: How much should I fire my gun before I send it in for action work?

A: None, or as much as you want!

The myth that you need to shoot your gun to break it in is based on the false idea that the metal is soft enough to "work in", FORTUNATLY ... modern guns are NOT that soft! Think of it like this ... if it were soft enough to "break in" in 500 rounds, then it would also figure that it would also be soft enough to WEAR OUT in maybe 5000 right? It won't happen, except possibly in some cheap south american made guns. You should shoot it just enough to feel the difference when you get it back from me!

## Q: I would like to order some of your parts, what do I need to do?

A: Just send payment (CASH (wrapped in newspaper etc.), Money Order, or Cashiers Check / Bank Check) to the <u>address below</u> with a request describing what it is you want to order, the model of your gun and the color / finish of the parts you are requesting.

Include an email address in case there is any problem or question I have about your order.

Make SURE your address is very readable & legible.

Parts are NOT insured unless you pay insurance charges (\$5) and request insurance,

I am NOT responsible for parts once I deliver them to the post office.

# Q: I still have questions, how can I contact you ???

A: Your first & easiest way to contact me is to <a>E</a> Mail</a> me your questions.

If you write BRIEF questions, and separate them in INDIVIDUAL lines, I will be able to address each question much better and more directly.

The other alternative is to send me \$10 cash or money order and I will call you back.

( Please try to include the best times to call you in the afternoon or evenings. )

I know there will be some people out there that will view this solely as arrogance, it is not.

I WAS spending 50%-70% of my "open hours" talking and answering questions for free and getting paid nothing for this service. As of "March 2000" I will no longer be a free directory assistance and free data bank. I am very glad to continue to provide the service to you, only I want some compensation for my

time, I don't think I am being that unreasonable, do you?

I feel that if someone is willing to send me \$10 then they are probably serious, and if they are not willing to part with \$10 then they are probably looking for free advice.

At least if they do send the \$10 I will be getting paid for my time & professional advice, right?

You can send payment to:

TJ's Custom Gunworks PO Box 328 Culver City, CA 90232, USA

TJ's Custom Gunworks Home Page On The Internet

# TJ'S 2k POLICIES ON LOCAL CUSTOMERS AND PHONE CALLS

I will begin by apologizing to my good and loyal customers that unfortunately will be effected by my new working policies that I have been forced to enact due to the "other" people that call constantly and only seek free advice and "chat" and tell me their life stories.

I would also like to say . . . " I AM still here, I AM still working on your guns!"

I have just changed my policies so that I am spending more time doing the physical gunsmithing and less time doing the sales / advising / guidance.

Those of you that have gotten to know me through the years, know that I work 6-7 days a week and a minimum of 12 hours a day.

I do it so I can give the kind of service and turnaround that I would want from someone else.

( you know . . . "Do unto others as you would have them do unto you." )

I have finally decided that I need to get paid not only for the bench time but also for the "guidance" time as well. I do NOT want to hire help to do the gun work as others have done, the work quality suffers, and if I was to hire someone to answer your questions, they would probably not give you the answers you want, as well as forcing me to raise all my prices to cover their salary, so I feel that THESE new policies are the best way to deal with the situation at least for now. I don't know if this new policy will be temporary or permanent but it is necessary for now.

I will still continue to answer all <u>E mail</u>, and hopefully be able to answer all your questions. If you write <u>BRIEF questions</u>, and separate them in INDIVIDUAL lines, I will be able to address each question much better.

The other alternative is to send me \$10 cash or money order and I will call you to address your questions.

( Please try to include the best times to call you in the afternoon or evenings. )

I know there will be some people out there that will view this solely as arrogance, it is not. I was spending 50%-70% of my "open hours" talking and answering questions for free and getting paid nothing for this service. As of "March 2000" I am no longer a free directory assistance and free data bank. I am very glad to continue to provide the service to you, only I want some compensation for my

time, I don't think I am being that unreasonable do you?

I feel that if someone is willing to send me \$10 then they are probably serious, and if they are not willing to part with \$10 then they are probably looking for free advice.

At least if they do send the \$10 I will be getting a LITTLE compensation for my time & advice.

I realize that some people will not like my new policies, and am sorry, but there is only 24 hours in a day and I have to actually DO the work sometime, I can't do it while talking on the phone or taking in local customer's guns.

As for my valued local customers, I also apologize to you for I will no longer be able to accept your guns in personally and for free, I like to guide you and try to make sure you order exactly what you need or want, but the visits seem to usually extend to the point that I am spending as much time taking the gun in as I do working on it. My new policies DO still provide for you though. You can drop off guns to me by appointment for an ADDITIONAL fee of \$100 ( Paid immediately upon entry. Fee is for my time to see and talk to you not for the work.) or I have made solid arrangements to take your guns in for work at Mission Loan & Jewelry, they will charge a log-in fee of \$15, and I will get the gun(s) within a week or two.

They will also have my current price list and samples of my work there.

They are in the Ontario - Inland Empire area, you can drop your gun(s) off at:

Mission Loan & Jewelry (909) 591-5023

5138 Mission Blvd, Ontario, CA, 91762

( 3/4 Block West of Central Ave. )

They are VERY reliable and will hold your gun for my weekly pickups.

Or of course, you are very welcome to UPS or FedEx your guns to me as everyone else does.

When dropping off your gun(s), you MUST provide:

- #1 A letter/note with a description of the work you want performed,
- #2 Your full name, address, and phone number,
- #3 FULL payment for the work in advance (CASH or Money Order ONLY).

Or of course, you are very welcome to UPS or FedEx your guns to me as everyone else does.

I hope you all will try to understand, why things have to be this way, and hope that you will not lose your confidence in me just because I don't have time to chat on the phone etc..

Click HERE To Visit TJ's Custom Gunworks Home Page On The Internet

